

Magswitch Technology, Inc. 1355 Horizon Ave. Lafayette, CO 80026 Magswitch.com.au 303-468-0662

Magswitch MagSquare 600 P/N: 8100106

Welders and fabricators are raving about all the uses, convenience and time savings with Magswitch MagSquares. MagSquares are extremely powerful on off magnetic blocks with strong holding force available on all sides. Welders have never enjoyed this complete control over incredibly strong magnets (1,000 lbs (454 kg) on the MagSquare 1000). You can precisely position the MagSquare and material, and then turn the magnet on. MagSquares feature multiplane workholding capability. It takes away the need for time consuming manual clamping on so many jobs, and works anywhere there is steel; you don't need and edge like you do with C-Clamps. All MagSquares are machined at 90 degrees, have pre tapped holes on all sides for mounting tools, jigs and fixtures. Fast 180 degree turn of the knob turns the MagSquare on and off. When off, nothing sticks to them. Once you understand all the uses, the time savings in set ups, and the ability to control these powerful magnetic blocks – you will want the entire range.



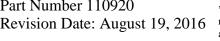


WORKING SURFACE **BLACK=BEST**

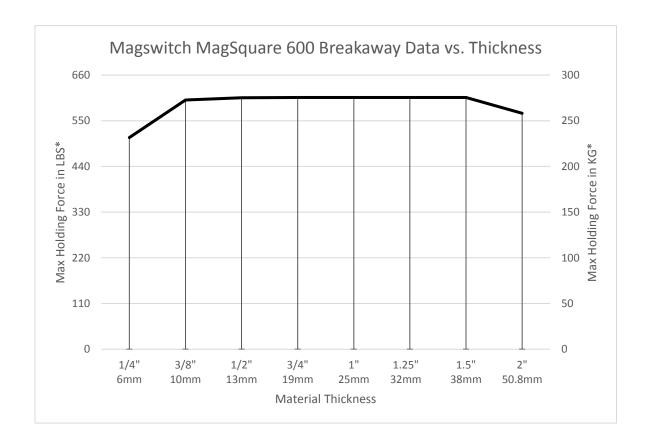
Part Number 110920

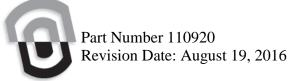
WARNING! Do Not Operate Unless In Contact With Ferrous Target

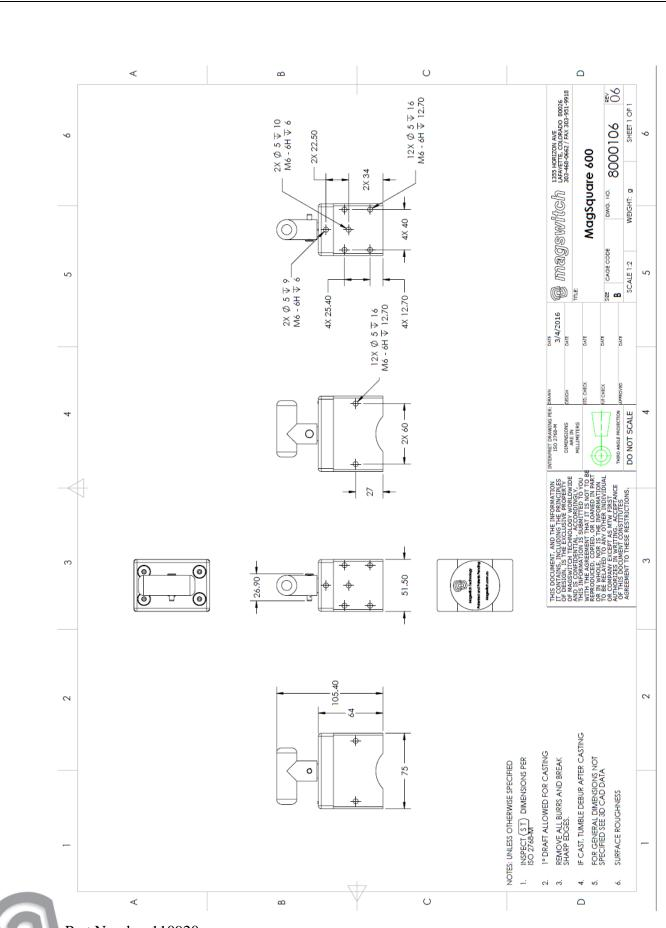
SPECIFICATIONS	
P/N: 810106 - MAGSWITCH MagSquare 600	
Max Breakaway*	600 lbs/272 kg
Full Saturation Thickness	3/8" / 10mm
2:1 Shear Working Load*	61 lbs/ 27 kg
Net Weight	3.0 lbs/1.36 kg
Overall Height	106 mm
Magnetic Pole Footprint	75mm x 51.5mm



^{*} Max Breakaway determined in laboratory environment on 2" thick SAE1018 Steel with surface roughness 63 micro inches. Many factors contribute to the actual breakaway force in each application. Always test the magswitch in each application before deployment. Refer to the magswitch information booklet for more information.







Part Number 110920 Revision Date: August 19, 2016